Make ideas real



# **R&S®UPP AUDIO ANALYZER**

## Multichannel and cost-efficient



## Multichannel and cost-efficient, for use in the lab and in production

The compact cost-efficient R&S®UPP200 audio analyzer is designed for system applications. It features low height and comes without front panel control elements or integrated display.

- ► Suitable for all interfaces: analog, digital and combined
- ► HDMI<sup>TM</sup> device testing
- ▶ Up to 80 kHz bandwidth and 200 kHz sampling rate

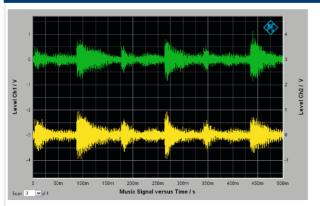
## The perfect choice for

Audio analysis	HDMI™ applications
Measurements on multichannel devices	Measurements on mixed interfaces

Key specifications		
Analog analyzer		
Frequency range	DC/20 Hz to 21.76/40/80 kHz	
Audio range (RMS, sine)	1 $\mu$ V to 50 V	
Measurement functions	RMS wideband, RMS selective, peak, S/N, DC, FFT, THD, THD+N, SINAD, Mod Dist, DFD, polarity, waveform, frequency, phase, group delay	
Analog generator		
Source impedance	25 $\Omega$ /600 $\Omega$ selectable	
Voltage (balanced)	0.2 mV to 14 V	
Voltage (unbalanced)	0.1 mV to 7 V	
Frequency range	0.1 Hz to 80 kHz	
Output signals	sine, stereo sine, multisine, sine burst, Mod DIST, DFD, noise, arbitrary waveform, polarity, DC, play WAV files	

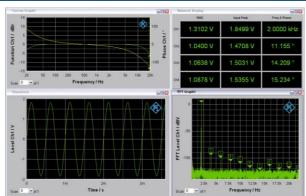
	Your benefit	Features
	Powerful and fast	<ul> <li>▶ Parallel measurements for high throughput</li> <li>▶ High measurement speed throughout the system</li> <li>▶ Ideal for use in production</li> <li>▶ Multichannel measurements by means of cascading</li> </ul>
	All test signals and measurement functions in a single box	<ul> <li>Powerful and even multichannel FFT analysis</li> <li>User-programmable filters that can be adapted in seconds to the individual measurement task</li> <li>Integrated control PC</li> </ul>
	Convenient operation throughout	<ul> <li>State-of-the-art and intuitive user interface makes operation quick and easy to learn</li> <li>All measurement results at a glance</li> <li>Effective online help functions</li> </ul>

## All test signals and measurement functions in a single box



Complex test signals from WAV files can be output at all interfaces; in this example, the waveform function shows the time characteristic of a dualchannel music signal.

### All measurement results at a glance



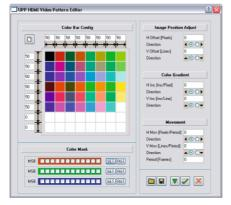
Everything at a glance: Multiple measurement diagrams can be arranged in any desired configuration on the screen; analyses in the frequency and the time domain can be displayed simultaneously.



### Video pattern generator and four test patterns













## 绿测科技有限公司

广州总部:广州市番禺区陈边村金欧大道83号江潮创意园A栋208室

深圳分公司: 深圳市龙华区龙华街道 油松社区东环一路1号耀丰通工业园1-2栋2栋607 南宁分公司:广西自由贸易试验区南宁片区五象大道401号五象航洋城1号楼3519号

广州分公司:广州市南沙区凤凰大道89号中国铁建·凤凰广场B栋1201房

电话: 020-2204 2442 传真: 020-8067 2851

邮箱: Sales@greentest.com.cn 官网: www.greentest.com.cn







微信视频号

绿测科技订阅号

绿测工场服务号

## **Ordering information**

Step 1: Choose your oscilloscope model	
Audio Analyzer, Two Channels	R&S®UPP200
Audio Analyzer, Four Channels	R&S®UPP400
Audio Analyzer, Eight Channels	R&S®UPP800
Step 2: Choose your hardware option	
Digital audio I/O	R&S®UPP-B2
HDMI <sup>™</sup> and digital audio interfaces	R&S®UPP-B4
Eight-Channel Generator	R&S®UPP-B8
Step 3: Choose your software option	
Digital audio protocol for R&S®UPP-B2	R&S®UPP-K21
Dolby® data stream decoding for R&S®UPP-B4	R&S®UPP-K41
Extended audio/video measurements for R&S®UPP-B4	R&S®UPP-K45
1/n octave analysis	R&S®UPP-K601
Cascading Software for R&S®UPP800	R&S®UPP-K800
Step 4: Choose your system components 1)	

Step 4: Choose your system components 1)	
XL/BNC adapter set, male	R&S®UP-Z1M
XL/BNC adapter set, male/female	R&S®UP-Z1MF
AES/EBU cable for R&S®UPP-B2	R&S®UP-Z2
I2S cable for R&S®UPP-B2/R&S®UPV-B41	R&S®UP-Z3
Eight-channel I2S cable for R&S®UPP-B4	R&S®UP-Z4